

SAW Components

Data Sheet B3625





SAW Components	B3625
Low-Loss Filter	71,00 MHz

Data Sheet

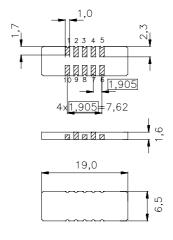
Ceramic package DCC18

Features

- Low-loss IF filter for basestation
- Channel selection in GSM systems
- Hermetically sealed ceramic SMD package

Terminals

■ Gold plated

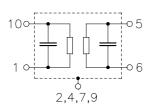


Dim. in mm, aprox. weight 0,8 g

Pin configuration

10,1	Input
5,6	Output
3,8	Ground
	_





Туре	Ordering code	Marking and Package according to	Packing according to
B3625	B39710-B3625-U210	C61157-A7-A54	F61074-V8069-Z000

Electrostatic Sensitive Device (ESD)

Maximum ratings

Operable temperature range	T	- 30/+ 85	°C
Storage temperature range	$T_{\rm stg}$	- 30/+ 85	°C
DC voltage	$V_{\rm DC}$	0	V
Source power	$P_{\rm s}$	10	dBm



SAW Components B3625

Low-Loss Filter 71,00 MHz

Data Sheet

Characteristics

Operating temperature: $T = 0 - 70 \,^{\circ}C$

Terminating source impedance: $Z_{\rm S}$ =200 Ω unbalanced and matching network Terminating load impedance: $Z_{\rm L}$ =200 Ω unbalanced and matching network

			min.	typ.	max.	
Nominal frequency		f _N	_	71,0	_	MHz
Minimum insertion attenuation (including matching network)		α_{N}	_	7,0	8,0	dB
Passband width $\alpha_{rel} \leq 1 \text{ dB}$		B _{1,0dB}	_	0,21	_	MHz
Amplitude ripple in passband 70,92 71,08	MHz	Δα	_	±0,6	±1,0	dB
Absolute group delay		τ	2,35	2,50	2,65	μs
Group delay ripple (p-p) 70,92 71,08	MHz	Δτ	_	0,45	1,5	μs
$ \begin{array}{cccccccccccccccccccccccccccccccccccc$	kHz kHz kHz kHz kHz kHz	$lpha_{ m rel}$	3 13 23 31 34 35 40		-95	dB dB dB dB dB dB dB
Temperature coefficient of frequency 1) Turnover temperature		TC _f	<u> </u>	- 0,033 10	<u> </u>	ppm/K ²

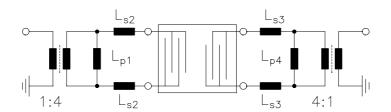
 $^{^{1)}}$ Temperature dependance of $f_{\rm c}$: $f_{\rm c}(T_{\rm A}) = f_{\rm c}(T_0)(1 + TC_{\rm f}(T_{\rm A} - T_0)^2)$



SAW Components B3625
Low-Loss Filter 71,00 MHz

Data Sheet

Matching network:



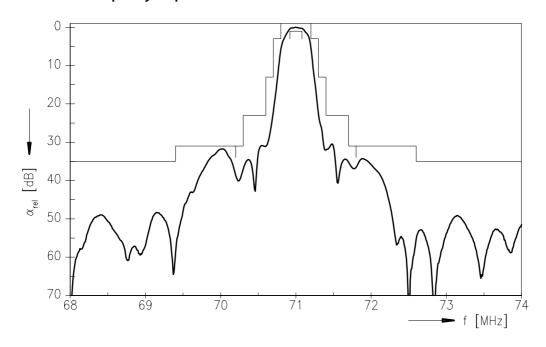
Lp1=120 nH Ls2=120 nH Ls3=220 nH Lp4=180 nH



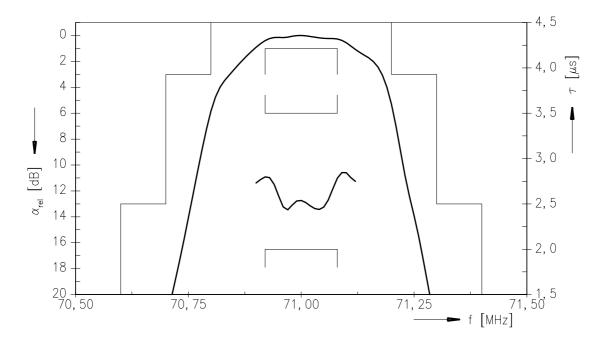
SAW Components B3625
Low-Loss Filter 71,00 MHz

Data Sheet

Normalized frequency response



Normalized frequency response (pass band)





SAW Components B3625

Low-Loss Filter 71,00 MHz

Data Sheet

Published by EPCOS AG Surface Acoustic Wave Components Division, SAW MC IS P.O. Box 80 17 09, D-81617 München

© EPCOS AG 1999. All Rights Reserved.

As far as patents or other rights of third parties are concerned, liability is only assumed for components per se, not for applications, processes and circuits implemented within components or assemblies.

The information describes the type of component and shall not be considered as assured characteristics.

Terms of delivery and rights to change design reserved.

For questions on technology, prices and delivery please contact the sales offices of EPCOS AG or the international representatives.

Due to technical requirements components may contain dangerous substances. For information on the type in question please also contact one of our sales offices.